GEODR **TSX:GEO Investor Presentation**

TD Securities Mining Conference January 28, 2014



Forward Looking Statements



This presentation contains "forward-looking information" and "financial outlook" within the meaning of applicable Canadian securities laws and may contain forward looking information attributed to third party industry sources. These statements and information are predictions only and represent Geodrill's expectations as of the date of this presentation and Geodrill does not undertake any obligation to update the forward looking information or financial outlook to reflect new information, subsequent events or otherwise. By their nature, forward looking information and financial outlook involve numerous assumptions, known and unknown risks and uncertainties, both general and specific, that contribute to the possibility that the predictions, forecasts, and projections made will not occur and actual events or results may differ materially from such predictions, forecasts, and projections. Undue reliance should not be placed on such information as there can be no assurance that the plans, intentions or expectations upon which they are based will occur.

Forward-looking information is also based upon the assumption that none of the identified risk factors that could cause actual results to differ materially from the forward-looking information will occur. Accordingly, specific reference should be made to the risk factors described in the Annual Financial Statements available on SEDAR.

We formed Geodrill to take the leading position in the vast commercial opportunity of West African drilling services

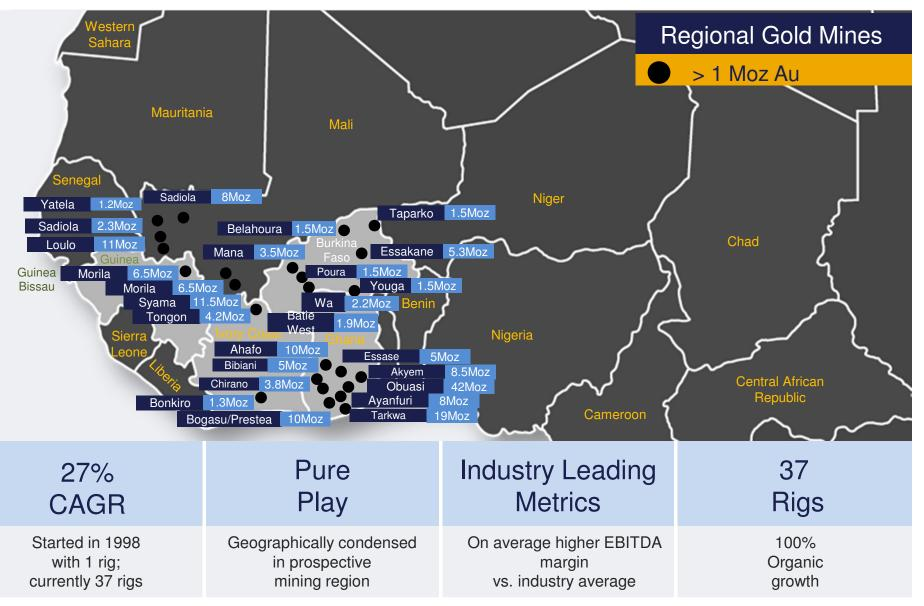
Corporate Data



Major Shareholders		Capital Structure	
D. Harper	41.5%	Symbol	TSX-GEO
ABC Funds	11.9%	Shares Outstanding	42.5 M
Royce	7.9%	Fully Diluted	45.5 M
Goodman/GCIC	5.6%	52 Week Range	\$1.35 - \$0.61
Other	33.1%	IPO Date	Dec 16, 2010
Analyst Coverage		IPO Price	\$2.00
Beacon Securities	Cormark Securities	Market Capitalization	\$37 M
GMP Securities	TD Securities		

Hard Core Drillers







Geodrill is uniquely positioned to capitalize on tremendous market opportunities in West Africa

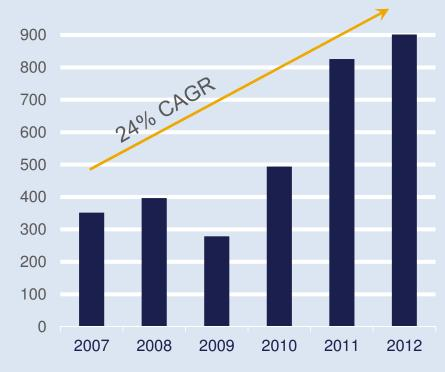
West African mining and exploration expenditures growing at 7%

Several multi-million deposits discovered

Not just gold Host to multiple mineral deposits including:

- Iron ore
- Copper
- Uranium
- Phosphate

Total Estimated West African Expenditures (Millions)



Metal Economics Group. March 2013





Competitive Strengths

Small is the NEW BIG

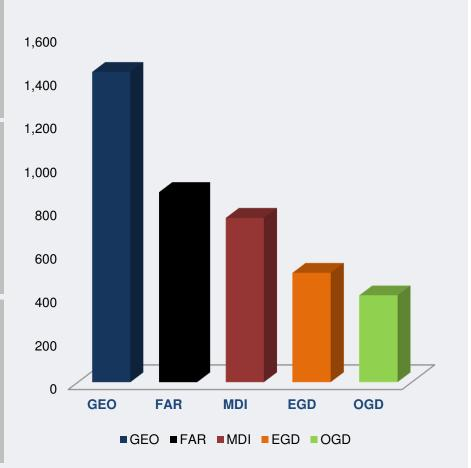


Flexible and adaptable to changing environment

Pricing discipline to maintain margins and efficiency

Committed management; retains 42% ownership

Average Revenue per Rig



Source: company reports, analyst estimates and reports as of November 15, 2013

Superior Fleet of Multipurpose Rigs




High Efficiency High Performance

Multipurpose rigs can perform both reverse circulation and diamond core drilling with minimal effort and down-time

Multipurpose rigs can drill for any mineral without retooling or retro-fitting

Most modern fleet of rigs in the industry

Fleet currently consists of 37 rigs



Our Mechanical Advantage




State–of-the–art operations facility contributes to the high quality fleet

 Workshop manufactures up to 300 different consumables including drill rods

Workshop centrally located to client projects:

- Shorter distance reduces the time needed to reach projects and deliver the required repairs
- Reduces need to ship parts from out-ofcountry

Contingency plan includes sufficient inventory required to maintain rigs and a month's supply of fuel



Highly Trained and Skilled Workforce



Efficient rig operators drive productivity

Local drillers with low turnover

90% of workforce are contracted

Labour force not governed by unions

All aspects of Geodrill's operations are designed to meet the highest health and safety standards



New Customers, New Countries, New Commodities





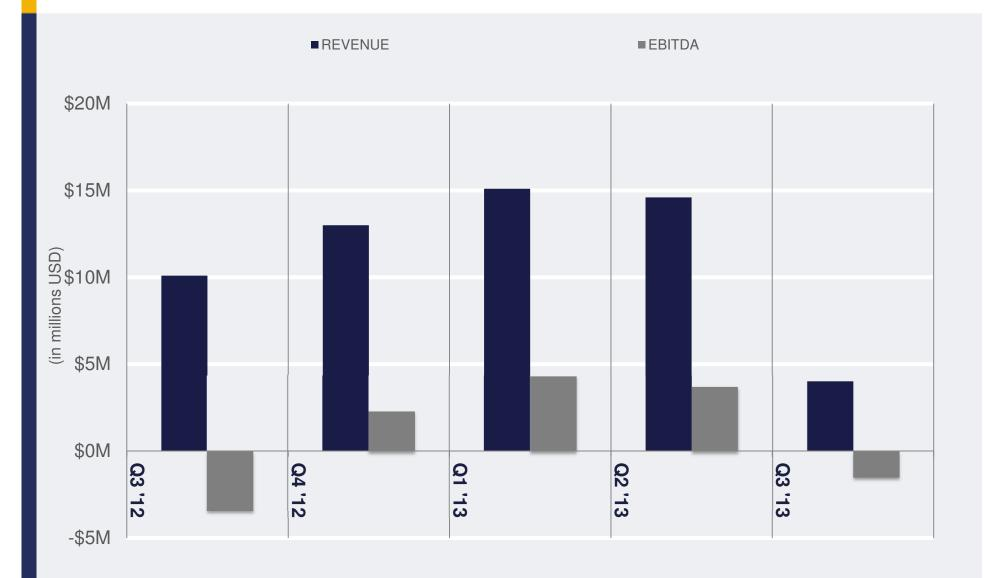
Standardization Key to Our Success			GEODRILL Exploration Drillers in West Africa
EDM		Multipurpose	x3
2000		RC/Core	Quantity
UDR		Multipurpose	x13
900		RC/Core	Quantity
UDR		Multipurpose	x8
650		RC/Core	Quantity
ASX 300		RC/Air-Core	x5 Quantity
UDR 200		Core	x8 Quantity

FINANCIAL PERFORMANCE

SHALL COLD

Quarterly Financial Performance





Balance Sheet



	Sept 30, 2013	Prepayments
Cash	\$4.4M	6% \$1.8M Current Cash
Current Assets	\$29.5	Assets \$29.5M
Current Liabilities	\$14.3	Receivables 24% \$7.0M
Net Working Capital	\$15.2	Inventory 55% \$16.3M
Total Equity	\$61.3	Motor Vehicles 2% \$1.0M
Non-Current Assets	\$48.3	Non- Current Assets CWIP and Leasehold Improvements 11% \$5.4M
Total Assets	\$77.8	\$48.3M Plant and Equipment 18% \$8.8M
Net Tangible book value	\$1.44	Drill Rigs 69% \$33.1M

Management and Board of Directors



Management	Board of Directors	
Dave Harper , President and CEO Drilling/Management - 28 years	John Bingham, Chairman Non-Exec Director, FCIB	
Terry Burling, Chief Operating Officer Drilling/Management - 27 years	David Harper, Director	
Greg Borsk, Chief Financial Officer 20 years of financial reporting	Ron Sellwood, Non–Exec Director B Comm., C.A.	
Stephan Rodrigue, Business Development Manager, B/Faso Drilling/Management – 13 years	Colin Jones, Non-Exec Director BSc, MAusIMM	
Don Sequin, Manager HSE Drilling/ HSE Management - 25 years	Victoria Prentice, Director LL.B.	
	Daniel Im, Non–Exec Director BA, Macc, JD, CA	

GEODR

TSX:GEO Investor Presentation

