WE ARE GEODRILL

TSX: GEO.T

OTCQX: GEODF





LD Micro Invitational XV, Oct 2022

FORWARD LOOKING STATEMENTS

This presentation contains "forward-looking information" and "financial outlook" within the meaning of applicable Canadian securities laws and may contain forward looking information attributed to third party industry sources. These statements and information are predictions only and represent Geodrill's expectations as of the date of this presentation and Geodrill does not undertake any obligation to update the forward looking information or financial outlook to reflect new information, subsequent events or otherwise. By their nature, forward looking information and financial outlook involve numerous assumptions, known and unknown risks and uncertainties, both general and specific, that contribute to the possibility that the predictions, forecasts, and projections made will not occur and actual events or results may differ materially from such predictions, forecasts, and projections. Undue reliance should not be placed on such information as there can be no assurance that the plans, intentions or expectations upon which they are based will occur.

Forward-looking information is also based upon the assumption that none of the identified risk factors that could cause actual results to differ materially from the forward-looking information will occur. Accordingly, specific reference should be made to the risk factors described in the Annual Financial Statements available on SEDAR.

HARDCORE MINERAL DRILLERS

GEODRILL

Platform for Delivering Value

20% CAGR since inception

Solid Balance

Sheet supports

growth

Tier-1 rig Fleet

drives profitability

25 years operating in West Africa

Industry Leading financial metrics

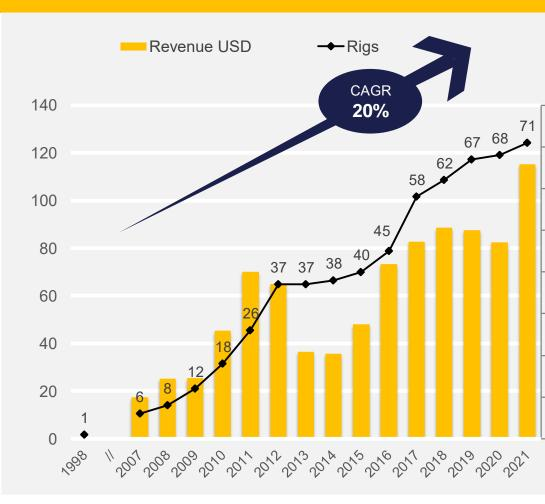


What Sets Geodrill Apart

We invested in modern equipment, world-class operations to supply clients with "one-stop" drilling solution

Our expertise, experience in the field, service and safety, has earned us a reputation for delivering results

Organic Rig Fleet Growth



Our Mechanical Advantage

HIGH PERFORMANCE RIG FLEET Multi-purpose rig fleet attracts top tier clients

High performance rigs drive high value results

STATE-OF-THE-ART FACILITY


Facility ensures our fleet is well-maintained

• Workshop manufactures up to 600 different frequently replaced parts including drill rods

Workshops centrally located to client projects:

- Able to reach projects to deliver repaired parts quickly; reduced need to ship parts from out-of-country
- Less downtime for rigs awaiting repair

HIGHLY-TRAINED WORKFORCE Provide required skills and knowledge to perform drilling to the highest levels



Delivers Strong Margins as Business Expands





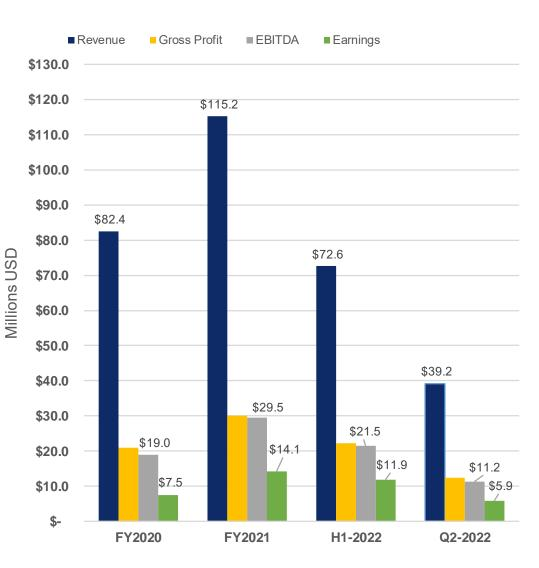
Leading Financial Metrics



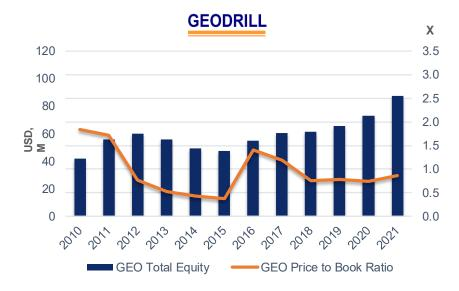


Q2-2022 Record Revenue and Profitability

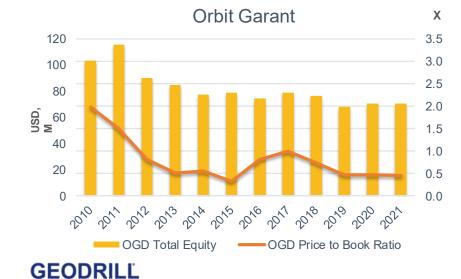
- Record Revenue USD 39.2M, up 28% YoY
- Record EBITDA USD 11.2M or 29%, up 51% YoY
- Net Income USD 5.9M or USD 0.13/share, up 48% YoY
- H1 Rev. USD 72.6M
- EDITDA USD 21.5M
- Net Income USD 11.9M, USD 0.26/shr

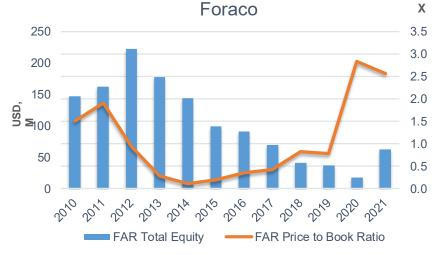


Deep Value proposition: Market Cap. x NTBV









Investor Presentation, October 2022

Why Africa?

West Africa among THE TOP GOLD PRODUCING REGIONS in 2021



West Africa (Ghana, Mali, Burkina Faso, Ivory Coast, Guinea, Senegal and Mauritania)4561. China3682. Russian Federation3313. Australia3274. United States1905. Canada1716. Ghana1387. Brazil1078. Uzbekistan1019. Mexicoannual production. Tonnes				
2. Russian Federation3313. Australia3274. United States1905. Canada1716. Ghana1387. Brazil1078. Uzbekistan1019 Mexicoannual production Tonnes101			456	
3. Australia3274. United States1905. Canada1716. Ghana1387. Brazil1078. Uzbekistan1019 Mexicoannual production Toppes	1. China		368	
4. United States1905. Canada1716. Ghana1387. Brazil1078. Uzbekistan1019 Mexicoannual production Tonnes101	2. Russian Federation		331	
5. Canada1716. Ghana1387. Brazil1078. Uzbekistan1019 Mexicoannual production Tonnes101	3. Australia		327	
6. Ghana1387. Brazil1078. Uzbekistan1019 Mexicoannual production Tonnes101	4. United States		190	
7. Brazil1078. Uzbekistan1019 Mexicoannual production Tonnes101	5. Canada		171	
8. Uzbekistan 101 9. Mexico annual production Tonnes 101	6. Ghana		138	-
9 Mexico annual production Tonnes 101	7. Brazil		107	
9. Mexico annual production. Tonnes 101	8. Uzbekistan		101	
https://www.	9. Mexico	annual production, Tonnes	101	https://www.gold.c







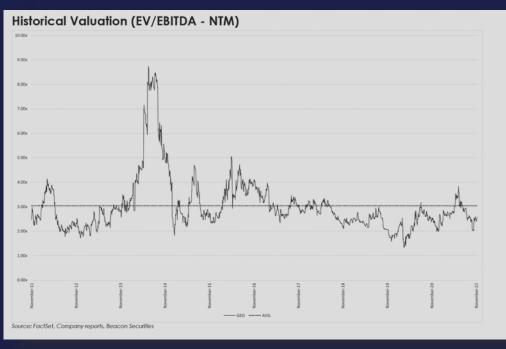


Expanding Presence in Strategic Markets



Outlook 2022 WHY OWN GEODRILL

GEO's historical valuation range during an upcycle (4.0x-5.0x)



Disciplined focus drives best operating metrics in the industry

Portfolio of long term multi-rig contracts provides stable growing revenue

Strong balance sheet supports growth and torque for commodity upcycle

Established High-quality cashgenerating business that trades at attractive valuations

Catalysts

- 1. Commodity boom offers massive tailwind
- 2. New drilling verticals
- 3. Operational Diversification



WE ARE GEODRILL

Right Business Right Geographic Focus Right Platform for Growth

TO OUTPERFORM

