WE ARE GEODRILL

TSX: GEO.T OTCQX: GEODF

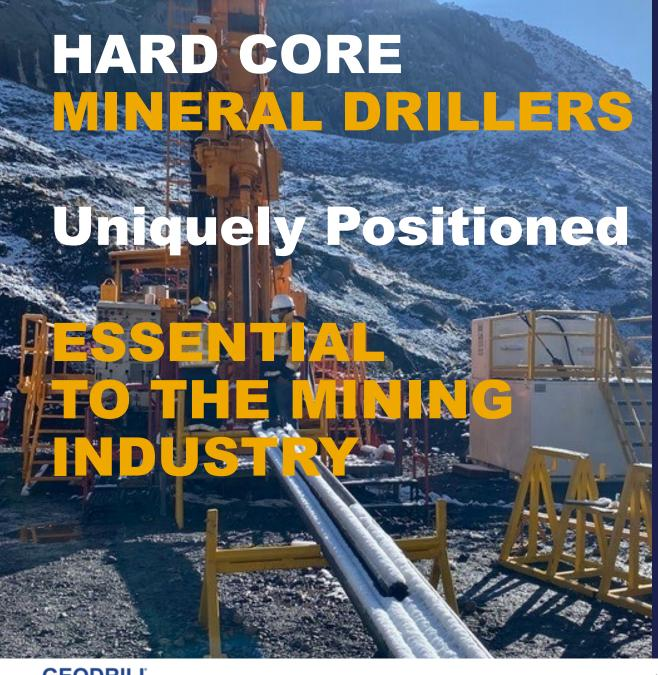




FORWARD LOOKING STATEMENTS

This presentation contains "forward-looking information" and "financial outlook" within the meaning of applicable Canadian securities laws and may contain forward looking information attributed to third party industry sources. These statements and information are predictions only and represent Geodrill's expectations as of the date of this presentation and Geodrill does not undertake any obligation to update the forward looking information or financial outlook to reflect new information, subsequent events or otherwise. By their nature, forward looking information and financial outlook involve numerous assumptions, known and unknown risks and uncertainties, both general and specific, that contribute to the possibility that the predictions, forecasts, and projections made will not occur and actual events or results may differ materially from such predictions, forecasts, and projections. Undue reliance should not be placed on such information as there can be no assurance that the plans, intentions or expectations upon which they are based will occur.

Forward-looking information is also based upon the assumption that none of the identified risk factors that could cause actual results to differ materially from the forward-looking information will occur. Accordingly, specific reference should be made to the risk factors described in the Annual Financial Statements available on SEDAR.



25 years operating in exploration drilling

Industry Leading financial metrics

Tier-1 rig Fleet drives profitability

Innovative & Founder-led business



The Mineral Drilling Business



Discovery Drilling

\$2-5M



In-fill Drilling for Resource Modeling

\$10-25M



Mine Drilling
De-risking & Resource Expansion

LIFE OF MINE \$10-25M ANNUALLY



Greenfield exploration Pre-feasibility study ~2 to 3 years ~2 to 3 years

Feasibility study ~2 to 3 years

Mine construction ~2 to 5 years

Life of mine extension ~5 to 30+ years

What Sets Geodrill Apart

HIGH PERFORMANCE RIG FLEET

- Multi-purpose rig fleet attracts top tier clients
- High performance rigs drive high value results

STATE-OF-THE-ART FACILITY

- Network of maintenance and support facilities ensures our fleet is well-maintained
- Workshop manufactures 1,200 different frequently replaced parts including drill rods

EXPERIENCED LEADERSHIP TEAM

- 25 years establish business
- Highly skilled workforce





Strong Balance Sheet Supports Growth

Working Capital USD 57.6M



ROE 13% ROCE 20%



Shareholders Equity USD 114.2M



Net Tangible Book Value USD 3.22 per share



Net Cash USD \$6.4M



100% Organic Growth



Total Rig Count 78 Rigs



Debt USD 11.3M Debt/Equity 10%



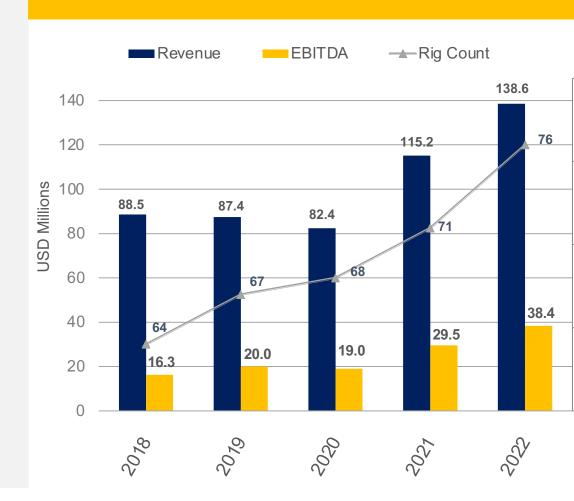
We Invested in the Cycle

We invested in modern equipment and world-class operations to strategically position Geodrill for this upcycle

We stand to benefit from industry growth drivers

- Diminishing mineral reserves, drives demand
- Increasing demand for drilling, pricing power
- Strong Commodity prices
- Geographical expansion

ORGANIC GROWTH PROFILE





Long-Term Contracts Drives Revenue Visibility

Major Customers

& World Class Projects

























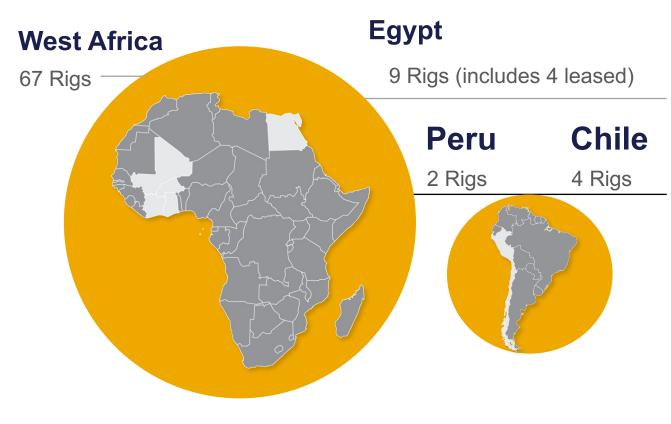






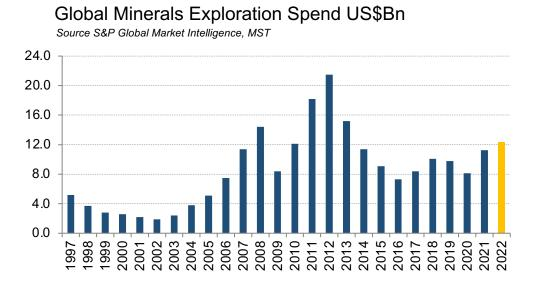


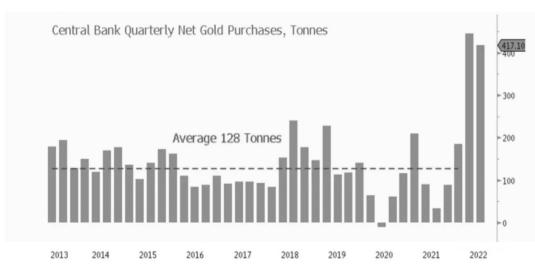






Highly Supportive Fundamentals for Supercycle





- New Wave of Demand
 Exploration spend well
 below previous cycles
- Demand to grow infrastructure spend
- Recent Central bank gold purchases spiked up by 300%
- Lag in the Commodities
 Supply
 Capex in mining has been modest driving shortages



Source: Sprott, Bloomberg

Key Financial Metrics Reflects Strategic Re-location of Fleet

All figures in USD	Q2/22	Q3/22	Q4/22	Q1/23	Q2/23	
						 Business remains strong
Revenue (MM)	\$39.2	\$35.2	\$30.9	\$37.6	\$32.6	Balance sheet is solid
Gross Margin	32%	31%	24%	32%	24%	• Strong revenue growth for 2024
Adj. EBITDA (MM)	\$12.4	\$9.5	\$6.5	\$10.1	\$6.6	Highest utilization rates in the industry
Adj. EBITDA Margin	32%	27%	21%	27%	20%	Net Income of \$2M USD
EPS	\$0.13	\$0.08	\$0.07	\$0.13	\$0.04	Dividend 3% yield
Cash (MM)	\$11.8	\$19.1	\$14.4	\$17.2	\$17.7	Repositioning rigs into new attractive markets
Debt (MM)	\$8.9	\$13.9	\$4.6	\$8.0	\$11.3	
Net Debt (MM)	(\$2.9)	(\$5.2)	(\$9.8)	(\$9.2)	(\$6.4)	



WHY OWN GEODRILL

- **Established High-quality** cash-generating business that trades at discounted multiples
- Commodity boom offers massive tailwind investing in the business that IS essential to the supply chain & runway to grow
- 3 Strong balance sheet supports growth and torque for commodity up-cycle
- Strong Financial Metrics outperforms and strategically positioned to 4 create more value than competitors in the industry
- Portfolio of long term multi-rig contracts provides stable, growing revenue 5 and visibility into 2024
- Double-digit growth driven by geographical diversification and expansion



GROWTH strategically positioned for upcycle

LONG-TERM contracts generates recurring revenue and free cash flow

> **DISCOUNTED VALUATION**

TSX: GEO.T

OTCQX: GEODF

